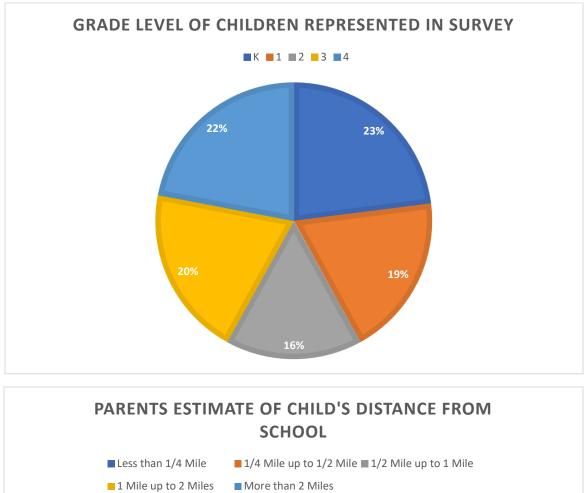
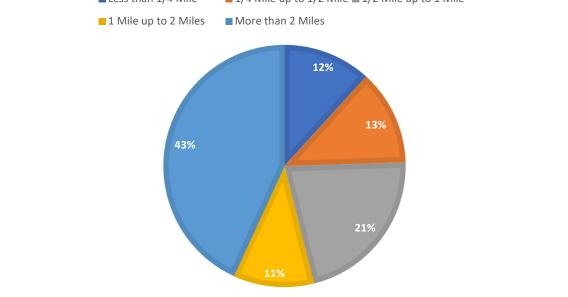
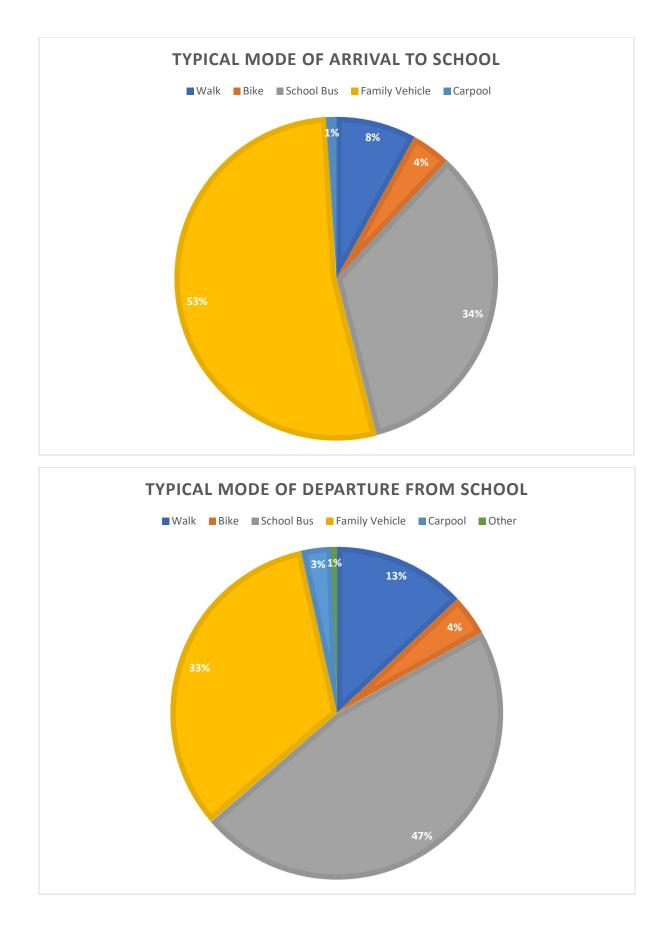
Parent Survey – Results

DGF Elementary School (210 respondents)







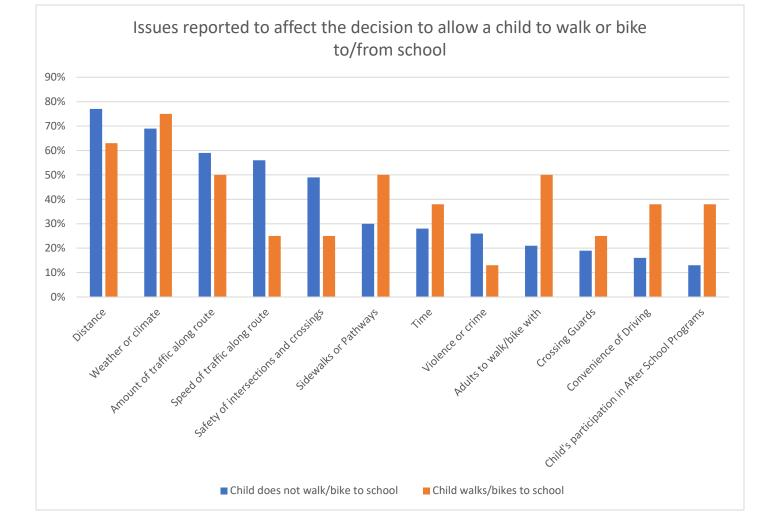
Typical mode of school arrival and departure by distance child lives from school

		Number within			School	Family			
Arriva	l Distance	Distance	Walk	Bike	Bus	Vehicle	Carpool	Transit	Other
	Less than 1/4 Mile	24	33%	8%	0%	54%	4%	0%	0%
	1/4 Mile up to 1/2								
	Mile	25	16%	8%	20%	52%	4%	0%	0%
	1/2 Mile up to 1								
	Mile	43	7%	5%	28%	58%	2%	0%	0%
	1 Mile up to 2 Miles	20	0%	0%	55%	45%	0%	0%	0%
	More than 2 Miles	87	0%	0%	47%	53%	0%	0%	0%

		Number within			School	Family			
Departure	Distance	Distance	Walk	Bike	Bus	Vehicle	Carpool	Transit	Other
	Less than 1/4 Mile	23	52%	9%	13%	26%	0%	0%	0%
	1/4 Mile up to 1/2								
	Mile	25	32%	8%	20%	32%	8%	0%	0%
	1/2 Mile up to 1								
	Mile	43	9%	5%	42%	40%	5%	0%	0%
	1 Mile up to 2 Miles	19	0%	0%	68%	26%	0%	0%	5%
	More than 2 Miles	86	1%	0%	59%	38%	1%	0%	0%

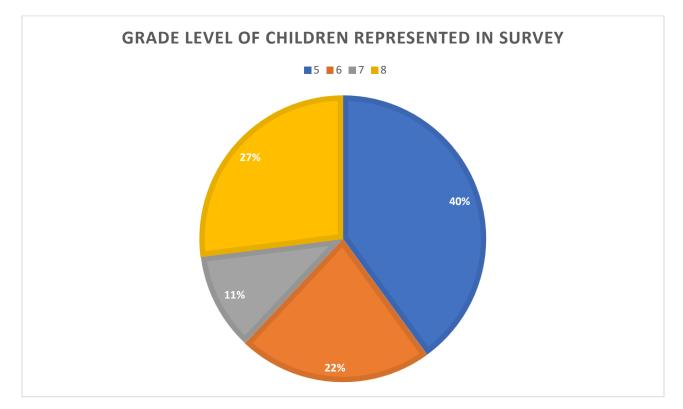
Percent of children who have asked for permission to walk or bike to/from school by distance they live from school

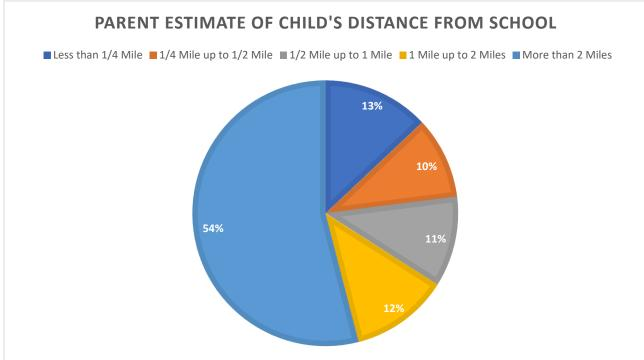
						More
	Number of	Less than	1/4 Mile up	1/2 Mile up	1 Mile up	than 2
Asked Permission?	children	1/4 Mile	to 1/2 Mile	to 1 Mile	to 2 Miles	Miles
Yes	65	63%	42%	52%	45%	10%
No	131	38%	58%	48%	55%	90%

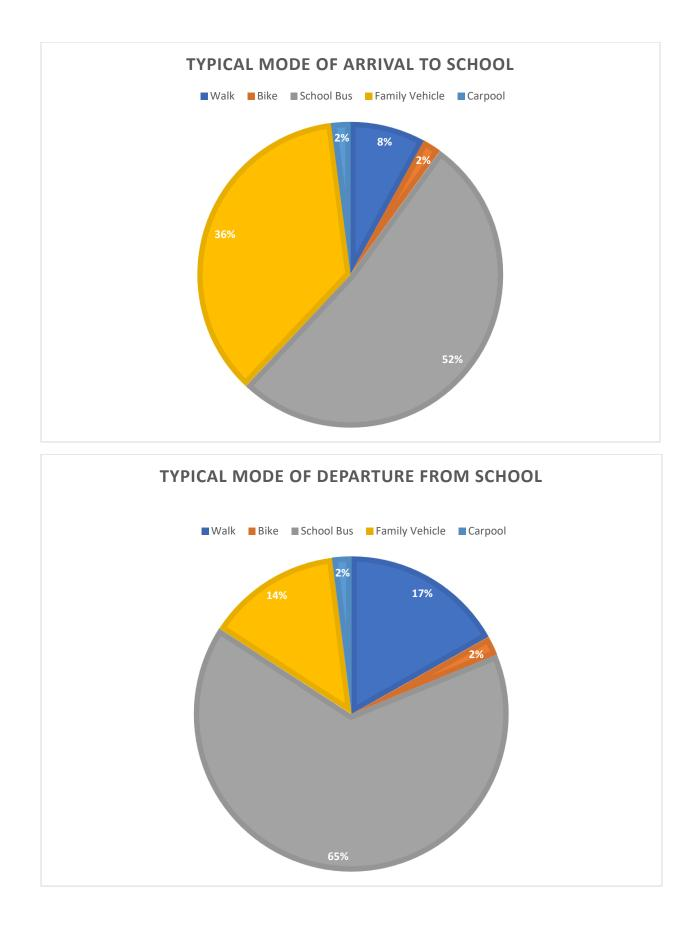


Parent Survey – Results

DGF Middle/High School (103 respondents)







Typical mode of school arrival and departure by distance child lives from school

		Number within			School	Family			
Arrival	Distance	Distance	Walk	Bike	Bus	Vehicle	Carpool	Transit	Other
	Less than 1/4 Mile	15	47%	7%	7%	33%	7%	0%	0%
	1/4 Mile up to 1/2								
	Mile	12	25%	8%	8%	58%	0%	0%	0%
	1/2 Mile up to 1 Mile	13	0%	0%	54%	46%	0%	0%	0%
	1 Mile up to 2 Miles	14	0%	0%	71%	29%	0%	0%	0%
	More than 2 Miles	64	0%	0%	67%	31%	2%	0%	0%

		Number within			School	Family			
Departure	Distance	Distance	Walk	Bike	Bus	Vehicle	Carpool	Transit	Other
	Less than 1/4 Mile	15	73%	7%	7%	7%	7%	0%	0%
	1/4 Mile up to 1/2								
	Mile	12	33%	8%	25%	33%	0%	0%	0%
	1/2 Mile up to 1 Mile	13	8%	0%	69%	15%	8%	0%	0%
	1 Mile up to 2 Miles	14	21%	0%	71%	7%	0%	0%	0%
	More than 2 Miles	61	0%	0%	85%	15%	0%	0%	0%

Percent of children who have asked for permission to walk or bike to/from school by distance they live from school

Asked Permission?	Number of children	Less than 1/4 Mile	1/4 Mile up to 1/2 Mile	1/2 Mile up to 1 Mile	1 Mile up to 2 Miles	More than 2 Miles
Yes	47	80%	67%	46%	79%	16%
No	71	20%	33%	54%	21%	84%

